

System connection with Mixing Modules

CONTROL STATIONS WITH INTEGRATED CIRCULATION PUMP FOR PROFESSIONAL CONNECTION OF SURFACE HEATING SYSTEMS UP TO 200 M², ALSO IDEAL FOR FLOOR HEATING RETROFITTING




Mixing Modules. System benefits

System comparison.

Left: conventional solution with two loops through the whole building from the boiler to the surface heating manifolds in the living area and with an additional mixing module on the boiler.

Right: BM system connection without second loop and without mixing module on the boiler.

Direct installation in the living area guarantees more comfort by individual adjustment of each station. Expensive reconstruction work for a second loop through the whole building (for example when retrofitting) can be avoided.



Comparison between a conventional solution for the connection of a surface heating system and a complete BM system connection without a second loop.

Design principle.

By using a system connection with BM mixing modules the high supply temperature of the radiator circuit (e.g. 70°C) is reduced directly in the living area to the lower temperature level (e.g. 45°C) required by the surface heating.

The complete absence of an expensive second low temperature piping network from the boiler to the floor heating manifold results in substantial cost benefits. In addition to this second loop, it is also possible to dispense with the boiler manifold and the mixer for the floor circuit. Therefore the system is ideal for refurbishments, as reconstruction work is significantly reduced.

Application.


The mixing module BM mini is recommended for small areas and individual rooms.

Regulating the primary feed gives a pleasant and even heat distribution. For larger surfaces up to 200 m² the BM eco mixer can also be installed directly in the living area. The system for BM mixers is conceived for oxygen tight surface heating systems.



BM mini mixing module.

Mixing module for individual rooms and small surfaces, transmission capacity approx. 3 kW, for heating surfaces depending on layout up to approx. 40 m² very compact.



A look through a thermal camera shows the even heat distribution of a small heating floor surface with the BM mini

Benefits.

Mixing directly in the apartment enables individual adjustment of the surface heating. Each apartment can be controlled depending on the floor covering as well as according to individual and timing requirements. Every apartment owner can set their own optimum heating comfort. As no low temperature loop is required, a floor heating system can also be installed in individual apartments or rooms in single or multiple-family dwellings. The conversion requires only limited space, thus giving new opportunities for the retrofitting of a floor heating system.

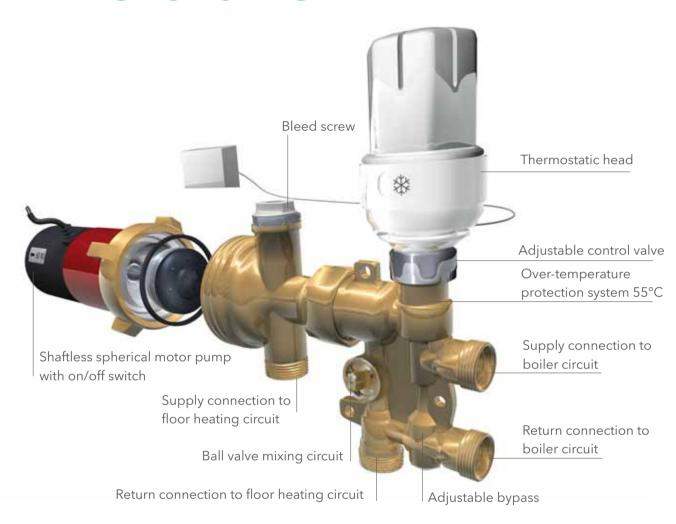


BM eco mixing module.

Mixing module for apartments or individual floor levels, transmission capacity approx. 15 kW, for heating surfaces depending on layout up to approx. 200 m², with mixer

module and high efficiency circulation pump with energy efficiency class A.

BM mini mixing module



Technical Data

Max. system pressure Max. system temperature

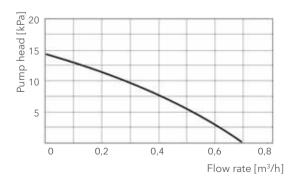
Max. differential pressure

Supply voltage
Power consumption
Dimensions BM mini
Connection
Distance supply / return

Weight

1 MPa (10 bar)
110°C (radiator circuit)
55°C (floor heating circuit)
100 kPa (1 bar)
within radiator circuit
1 x 230 V / 50 Hz
25 Watt (circulation pump)
L 265 x H 195 x D 90 mm
Eurocone 3/4"
40 mm radiator connection
59 mm floor heating connection
2,3 kg

Pump curve.



Individually adjustable room station for surfaces up to 40 m².

Application.

With the BM mini mixing module, surface heating systems (up to 2 circuits and up to 40 m²) can be directly connected to a radiator circuit and can be adjusted according to a desired room temperature. The 40 m² surface specification is based on an inside diameter of the floor heating pipe of min. 12 mm (e.g. plastic pipe 16x2 mm or copper pipe 15x1 mm); the max. pipe length per heating circuit should not exceed 100 m with a 10 K difference. For smaller pipe diameters corresponding reductions have to be made.

The enclosed mounting bracket allows a left or right sided connection to the radiator circuit. Thanks to an integrated bypass valve the BM mini can also be connected to less conventional single pipe systems.

The model BM mini KF is particularly suitable for bathrooms and other damp rooms, thanks to the thermostatic head, which works without electricity, together with a capillary remote sensor. The supply temperature required for the respective surface heating system can be adjusted either indirectly through the flow in the control valve (model KF + RT), or directly through a constant temperature control (model KR). The integrated spherical motor pump ensures an even temperature distribution and a constant comfortable temperature level. The BM mini is also provided with an integrated over-temperature protection system, which restricts the supply temperature in the floor heating circuit to max. 55°C. A ball valve in the mixing section enables an easy cleaning of the floor heating circuit. With the BM mini

the room temperature can be adjusted either through a thermostatic head with a capillary remote sensor (model KF), or through a thermoelectric drive (model RT + KR), which has to be connected to a room thermostat (to be ordered separately). Also a wireless radio control can be delivered on request.

Comparison between a BM mini and Return Temperature Limiters (RTL valves).

Connecting a surface heating system to a BM mini, compared to RTL valves (Return Temperature Limiter), has many advantages (see pictures on next page): even heat distribution through the integrated circulation pump

possibility to connect surfaces up to approx. 40 m²

no limitation to the radiator supply temperature; also old boiler systems with a supply temperature up to 110°C can be easily connected

integrated over-temperature protection system (55°C)

supply temperature adjustable either by setting the admixed volume flow (model KF and RT), or by using the integrated constant temperature control (model KR)

especially suited for the connection of renovation systems with low construction heights



Model BM mini KF Room temperature control with thermostatic head



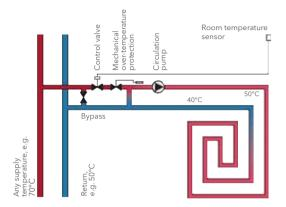
Model BM mini RT Room temperature control with room thermostat (not included).



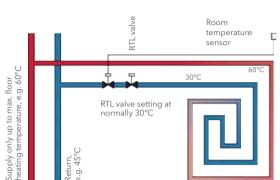
Model BM mini KR Constant temperature control connected to optional room thermostat (not included)

Comparison BM mini with RTL valve.

Example of BM mini

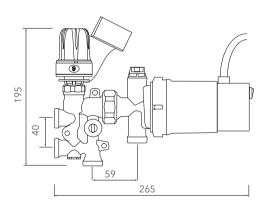


Example of RTL valve

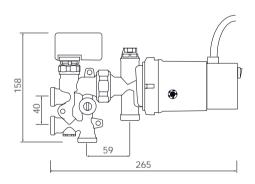


Dimensional drawing BM mini (all measures given in mm)

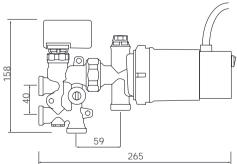
BM mini KF



BM mini KR



BM mini RT



BM mini.

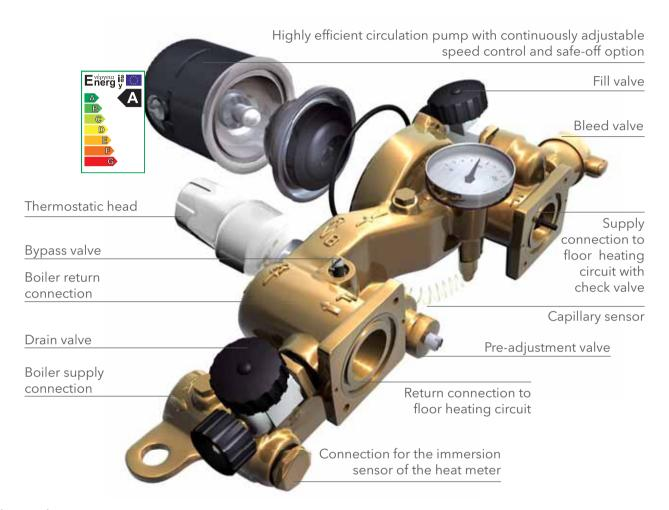
Mixing module (eurocone connection 3/4") incl. shaftless spherical motor pump with on/off switch and power cable (1m), preadjustable thermostatic valve, mounting bracket for connection on left or right side, over-temperature protection system (55°C), adjustable bypass for connection to one pipe system, bleed screw.

| Model | Part number | Description | Product category |
|------------|--------------|---|------------------|
| BM mini KF | LH 49 00 920 | With room temperature control, composed of thermostatic head (10-26°C and freeze protection) and capillary remote sensor (5m) | |
| BM mini RT | LH 49 00 921 | With room temperature control, composed of electrical drive for connection to a room thermostat (room thermostat to be ordered separately) | 7 Y |
| BM mini KR | LH 49 00 922 | With integrated constant temperature control (20-70°C) for additional connection to a room thermostat for adjustment of room temperature (room thermostat to be ordered separately) | |

Accessories, components and spare parts for BM mini.

| Model | Part number | Description | Product category |
|-------------|--------------|---|------------------|
| DXG | LH 95 00 175 | Duplex screw connection (supply and return manifold for 2 loops) | |
| RTS | LH 95 00 403 | Room thermostat (gas-expansion membrane without thermal feedback, 230V / 50 Hz), control range 10-30°C, protection class II, max. room temperature 50°C, dimensions H 76 x W 82 x D 38 mm, white | |
| RTZ | LH 95 00 450 | Room thermostat (bimetal with thermal feedback, 230 V / 50 Hz), control range 5-30°C, protection class IP 30, max. room temperature 50°C, dimensions H $74 \times W 74 \times D 23$ mm, white | |
| S-BM mini A | LH 95 00 984 | Flush mounting cabinet with galvanized steel sheet with door, (door and frame white primed) incl. 2 mounting rails and fixing material, packed in carton. Recess dimensions H 330 x W 320 x D 115-170 mm | |
| S-BM mini B | LH 95 00 986 | Cabinet (H 320 x W 410 x D 135 mm) with galvanized steel sheet (covering white primed) with 2 mounting rails and fixing material for the BM mini, packed in carton | 7 Y |
| A1-121 | LH 95 00 288 | Replacement motor for the BM mini KF and RT, with on/ off switch and power cable (1m), incl. union nut and flange gasket | |
| A1-121 R | LH 95 00 289 | Replacement motor for the BM mini KR, with integrated constant temperature control (20-70°C), on/off switch and power cable (1m), incl. union nut and flange gasket as well as pre-mounted electrical drive MTWZ-RT | |
| MTWZ-KF1 | LH 95 00 410 | Thermostatic head with room temperature capillary remote sensor (5m), incl. mounting housing (control range 8-26°C and freeze protection) | |
| MTWZ-RT | LH 95 00 411 | Electrical drive (230 V / 50 Hz), normally-closed, incl. power cable (0.9 m) | |
| BM mini GM | LH 95 00 929 | BM mini base module incl. mounting brackets and tool for pre-adjustment, but without circulation pump | |

Mixing module BM eco



Technical Data

Max. system pressure Max. system temperature

Max. differential pressure


Supply voltage
Power consumption
Dimensions BM mini
Connection to floor heating
circuit

Connection to boiler circuit

Weight

1 MPa (10 bar)
105°C (radiator circuit)
60°C (floor heating circuit)
100 kPa (1 bar)
within radiator circuit
1 x 230 V / 50 Hz
9 - 35 Watt (circulation pump)
see dimensional drawing
Supply and return both 1" female
thread and flat connection for
plastic segmented manifold
Supply and return both 3/4"
female thread to the ball valve
2,3 kg

Pump curve.



Flow rate [m³/h]

Individually adjustable apartment station for surfaces up to 200 m².

Areas of application.

With the BM eco mixing module it is possible to easily connect manifolds to a boiler circuit for floor, wall, ceiling and outdoor underfloor heating. Surface heating systems up to approx.

200 m² can be directly connected to a radiator circuit and can be adjusted according to a desired room temperature. The BM eco is conceived for oxygen tight surface heating systems.

Design principle.

The connection of the low temperature heating to the boiler circuit is performed via a mixing station, in which control, control valve, overtemperature protection and a high efficiency class A circulation pump for low temperature circuits are integrated. The compact dimensions and the resistant silent spherical motor pump allow the installation directly in the living area (recess or flush mounting cabinet). By using a single installation the mixing module can also be used without a boiler pump. The slightly modified connection to the boiler circuit is clearly explained in the instruction manual. The BM eco mixing module can be combined with various plastic and brass manifolds (not within the scope of delivery). The Mixing Modules are completely corrosionresistant, as they are made out of bronze.

Integrated controls.

Thanks to the integrated thermostatic head the BM eco mixing module has robust and easy-tooperate controls, which allow a continuously variable adjustment between 20°C and 55°C of

the desired supply temperature. A capillary sensor registers the floor heating supply temperature and keeps it constant within a necessary proportional band. The integrated thermostatic head consequently closes or opens the primary valve of the mixing module according to the demands of the floor heating. In this way a bigger or a smaller quantity of hot water from the primary circuit is mixed according to the floor heating, reaching the desired temperature reliably.

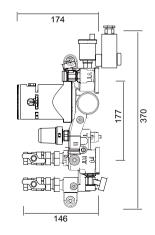
The pump of the BM eco has a LED in the power selector of the high efficiency pump that precisely shows the operating status of the system. This mechanism is controlled through a high-performance microprocessor situated in the pump. Through this power selector is it also possible to completely switch off the system without any problems.

Integrated over-temperature protection system A mechanical strap-on thermostat, independent from the controls, is responsible for the overtemperature protection.



The integrated shaftless spherical motor pump with ECM technology meets all requirements of the high efficiency class A pump! With only 9-35 Watt electricity consumption of the circulation pump the BM eco sets standards.

Dimensional drawing BM eco in mm



BM eco base module.

Bronze mixing module with preadjustable control valve; with integrated continuously adjustable highly efficient circulation pump of energy efficiency class A; adjustable bypass for transmission ratio control; filling device, check valve, thermometer, automatic bleed valve; 1/2" female thread connecting piece with shutoff plug for connection of the heat meter immersion sensor (not included); boiler connection on link side with shut-off ball valves (3/4" female thread); connection for floor heating manifold on right side (1" female tread); incl. constant temperature control through thermostatic head (20-55°C) and integrated over-temperature protection system (adjustable 20-90°C). The model BM eco ZR comes additionally with pre-mounted zone terminal block and pump shut-off module; plastic segmented manifold incl. control valve and flow meter.

| Model | Part number | Dimensions B x H x D (in mm) | Product category |
|---------------------|------------------------------|------------------------------|------------------|
| BM eco BM eco ZR | LH 49 00 911 LH 49 00 913 | 174 x 390 x 110* | 7 Y |

Accessories, components and spare parts for BM eco.

| Model | Part number | Dimensions | Product category |
|----------|--------------|---|------------------|
| MTWZ-KF2 | LH 95 00 412 | Thermostatic head with plug-in sensor (capillary length 0.5m) for control range 20-55°C, for BM2 valve | |
| ATM2eco | LH 24 00 602 | Highly efficient standard replacement pump of energy efficiency class A, for BM eco / BM 2 / BM 2 KF (strap-on thermostat model AT no. 95 00 400 for BM 2 KF to be ordered separately if needed), pump head 4m, 9-35 Watt | |
| ATM6eco | LH 24 00 606 | Highly efficient special replacement pump of energy efficiency class B,v for BM eco / BM 2 / BM 2 KF (strap-on thermostat model AT no. 95 00 400 for BM 2 KF to be ordered separately if needed), pump head 6m, 9-63 Watt | 7 Z |
| VSVA | LH 95 00 113 | Manifold segment for floor heating return for BM eco | |
| VSRA | LH 95 00 115 | Manifold segment for floor heating return for BM eco | |
| D180 | LH 95 00 212 | Flow meter insert for VSRA, colour green, measurement range 30-177 l/h | |
| D250 | LH 95 00 213 | Flow meter insert for VSRA, colour red, measurement range 60-250 l/h | |
| AEB 1" | LH 95 00 265 | 1" connection block to right end of manifold | |
| BM-WMZ | LH 95 00 971 | Heat meter connection kit with adapter 110 mm x R 3/4" | |
| TH14 | LH 95 00 215 | Thermometer | |

Single room controls for BM eco.

All BM eco mixing stations already have an integrated supply temperature control and an over-temperature protection system.

Together with the zone control it is possible to easily install a single room control if necessary.

The pump shut-off module already

integrated in the zone terminal block further reduces the electricity costs of the BM eco highly efficient pump, as it activates the pump only when at least one room demands heat. It is also not necessary to switch off the system manually during summertime.









| Model | Part number | Description | Product category |
|--------|--------------|---|------------------|
| ZKL 12 | LH 95 00 434 | Zone terminal block module For the connection of max. 6 room thermostats and max. 12 drives with integrated pump shut-off module. Single, group or complete zone setback possible if RTR room thermostats are used. | |
| TEA | LH 95 00 402 | Drive Operating voltage 230 V, 50 Hz, normally-closed valve, thread M 30x1.5, max. opening / closing time 3.5 min / 5 min, power cable 1200 mm, dimensions H 55 x Ø 44 mm, colour light grey | |
| RTZ | LH 95 00 450 | Room thermostat (Bimetal with thermal feedback), control range 5-30°C, switch temperature difference approx. 0.5°C, operating voltage 230 V, 50 Hz, protection class IP30, max. room temperature 50°C, dimensions H 74 x W 74 x D 23 mm, colour white | 7 Z |
| RTR | LH 95 00 451 | Room thermostat with setback (Bimetal with thermal feedback), control range 5-30°C, setback approx. 4 K, switch temperature difference approx. 0.5 K, operating voltage 230 V, 50 Hz, protection class IP30, max. room temperature 50°C, dimensions H 74 x W 74 x D 23 mm, colour whit | |
| RTU | LH 95 00 404 | Electronic thermostat with timer Control range 5-40°C, power supply 2x1.5 V AA-batteries, max. switching current 10 A, 250 V AC or 24 V, switching temperature difference +/- 0.5 +/- 1.5 K, max. room tem- perature 50°C, dimensions H 82 x W 132 x D 32 mm, colour white, LCD display | |

What can Xylem do for you?

Xylem |'zīləm|

- 1) The tissue in plants that brings water upward from the roots;
- 2) a leading global water technology company.

We're 12,000 people unified in a common purpose: creating innovative solutions to meet our world's water needs. Developing new technologies that will improve the way water is used, conserved, and re-used in the future is central to our work. We move, treat, analyze, and return water to the environment, and we help people use water efficiently, in their homes, buildings, factories and farms. In more than 150 countries, we have strong, long-standing relationships with customers who know us for our powerful combination of leading product brands and applications expertise, backed by a legacy of innovation.

For more information on how Xylem can help you, go to xyleminc.com.





LOWARA S.r.l. Unipersonale
Via Vittorio Lombardi, 14
36075 Montecchio Maggiore
Vicenza - Italy
Tel. (+39) 0444 707111
Fax (+39) 0444 492166
e-mail: lowara.mkt@xyleminc.com
www.lowara.com
www.completewatersystems.com