

Technical information

Tender specification:

The Oventrop flow regulator "Hycocon Q" for a constant control of the set flow rate is a proportional regulator working without auxiliary energy.

Hidden, infinitely adjustable setting of the nominal flow (40 – 150 l/h) which is protected from unauthorised tampering. Both ports with integrated pressure test points and drain valves. Installation in the supply and the return pipe. Valve disc with soft seal.

Valve body, bonnet and regulator housing made of brass resistant to dezincification (DZR). Seals and diaphragm made of EPDM.

Max. working temperature ts: +120°C Min. working temperature ts: -10°C Max. working pressure ps: 16 bar Max. differential pressure: 1.5 bar 40 to 150 l/h Adjustable flow range:

DN 15, both ports female

thread 1/2"

Item no.: 106 14 04

Function:

The Oventrop flow regulator "Hycocon Q" is a proportional regulator working without auxiliary energy. It is designed for use in heating or cooling systems to maintain a constant flow within a necessary proportional band. To achieve the set nominal flow, a minimum differential pressure of approx. 150 mbar is required. The required flow is set at the hidden scale. The diaphragm will hold the differential pressure at a constant rate by moving the valve disc.

Advantages:

- exact control of small flow rates
- integrated pressure test points and drain valves
- hidden, infinitely adjustable presetting which is protected from unauthorised tampering
- installation in the supply and the return pipe
- all functioning components on one level
- connection threads according to EN 10226 suitable for Oventrop compression fittings (one edge olive) for copper pipes with a diameter between 10 and 16 mm as well as Oventrop composition pipe "Copipe"

Installation and fitting of the regulator:

The Oventrop flow regulator "Hycocon Q" can be installed in either the supply or the return pipe of central heating or chilled water circuits. Installation is possible in any position provided that the direction of flow conforms with the arrow on the valve body. Before installing the regulator into the pipework, it is advisable to flush the latter thoroughly. The installation of an Oventrop "Y" type strainer is recommended.

Attention:

- arrow indicating direction of flow on the valve body must be observed
- do not use any greasing agents or oils as seals and diaphragm can be destroyed
- all installation points must be checked for leaks

Setting of the nominal value:

To set the nominal value, the diaphragm actuator is unscrewed before filling the system and the required flow rate is set at the lower setting scale. Then diaphragm actuator is remounted and tightened firmly.

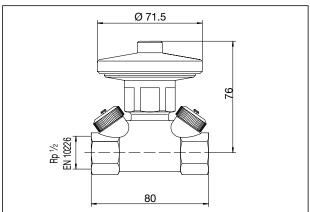
Attention: Drain system first as otherwise water will escape when unscrewing the diaphragm actuator.

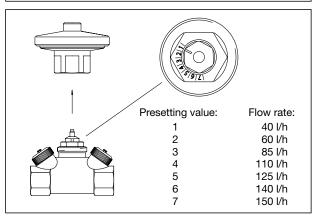
Subject to technical modification without notice.

Product group 3 ti 144-1/10/MW Edition 2008

Printed on paper free from chlorine bleaching.





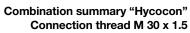


F. W. OVENTROP GmbH & Co. KG Paul-Oventrop-Straße 1 D-59939 Olsberg

Germany

+49(0) 296282-0 Telephone Telefax +49(0) 29 62 82 - 450 E-Mail mail@oventrop.de Internet www.oventrop.de

For an overview of our global presence visit www.oventrop.de.





Dadu Dadu		O-maril 1999	Value (averages)	
Body	Inserts	Control unit	Valves (examples)	Accessories
DN 15-DN 40	Valve insert Item no. 106 70 65 for "Hycocon V/A", DN 15–DN 25			Measuring and draining unit them no. 106 17 90 Plug Item no. 106 17 98
	Valve insert Item no. 106 70 68 for "Hycocon A", DN 32 Valve insert Item no. 106 70 69 for "Hycocon A", DN 40 Valve insert Item no. 106 70 66 for "Hycocon V/TM/DP", DN 32 Valve insert Item no. 106 70 67 for "Hycocon V/TM/DP", DN 40	Handwheel for control DN 15-DN 25 Item no. 106 17 93-95 DN 32-DN 40 Item no. 106 17 96-97	"Hycocon V" DN 15 – DN 40	
	Valve insert Item no. 106 70 85 for "Hycocon TM/DP", DN15-DN25 Valve insert Item no. 106 70 66 for "Hycocon V/TM/DP", DN 32	Diaphragm actuator DN 15-DN 25 Item no. 106 20 82/ 106 22 82 (including valve insert Item no. 106 70 85) DN 32-DN 40 Item no. 106 20 85/ 106 22 85	"Hycocon DP" DN 15 – DN 40	
	Valve insert Item no. 106 70 67 for "Hycocon V/TM/DP", DN 40 other valve inserts DN 15-DN 25 "Series A" Item no. 118 70 69 "Series A" Item no. 118 70 60	Thermostats and actuators DN 15-DN 40 Electrothermal actuators actuators	"Hycocon T/TM" thermostatic operation DN 15 – DN 25	
	P1 kvs 0.45 ltem no. 118 60 52 P2 kvs 1.0 ltem no. 118 60 53 P2 kvs 1.0 ltem no. 118 73 52 P3 kvs 1.0 ltem no. 118 73 52 P4 kvs 1.0 ltem no. 118 73 52 P5 kvs 1.0 ltem no. 118 60 53 P5 kvs 1.0 ltem no. 118 73 52 P5 kv	Manual Electromotive heads actuators System EIB System LON	"Hycocon T/TM" with actuator DN 15 – DN 25	
	"Series KT" them no. 114 71 69 "Steam insert AV 6" them no. 118 62 00		"Hycocon T/TM" with temperature controller DN 15 – DN 40	
	Valve insert for return temperature limitation DN 15-DN 25 Item no. 102 69 81	"Uni RTLH" DN 15-DN 25 Item no. 102 71 65	"Hycocon B" DN 15 – DN 25 may be combined with further valve inserts	
	"Combi LR" DN 15-DN 25 Item no. 118 70 71	Spanner Control unit inside the insert	and control units	

The combination summary is not valid for item no. 106 86 67 (DN 20 -"Hycocon TM" with kvs value 5.0)

2 2008 Oventrop